

**COLONIAL CASTINGS** 

# STUNNING HINGED DOORS

WITH GLASS INSERTS


Glass insert colour options: Photos are for illustrative purposes only

TEAL BLUE


**OLIVE GREEN** 



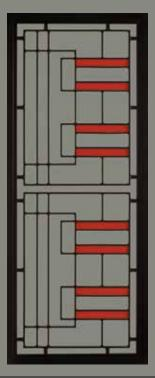
SP65AB RICE PAPER GLASS



SP65AB BLACK GLASS



SP69 BLACK GLASS Side Light French Door: 2 per door



SP65AB RED GLASS



SP61AB BLACK ORCHID



SP62AB RED ORCHID



SP61AB ROSE JEWEL



SP68 AB ROSE JEWEL

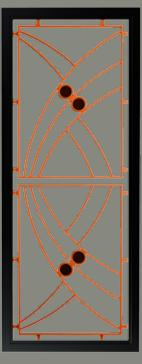
Side light




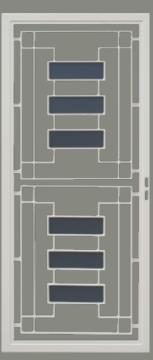
# ART DECO RANGE

# **CHOICE OF COLOURED DISC INSERTS**

- - Bright Red
- Bistro Orange
  - Satin Black
- French Blue
  - \* Colours for illustration purposes only







SP71AB ART DECO ORANGE

SP75AB

SP77 - 2 PER DOOR Aluminium inserts can be coated in any colour from our colour range.





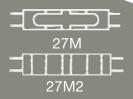




SP35AB SP14AB SP18AB **COLONIAL CASTINGS** 

# STUNNING HINGED DOORS











SP28AB



SP30 2 per door





SP17 2 per door



SP36





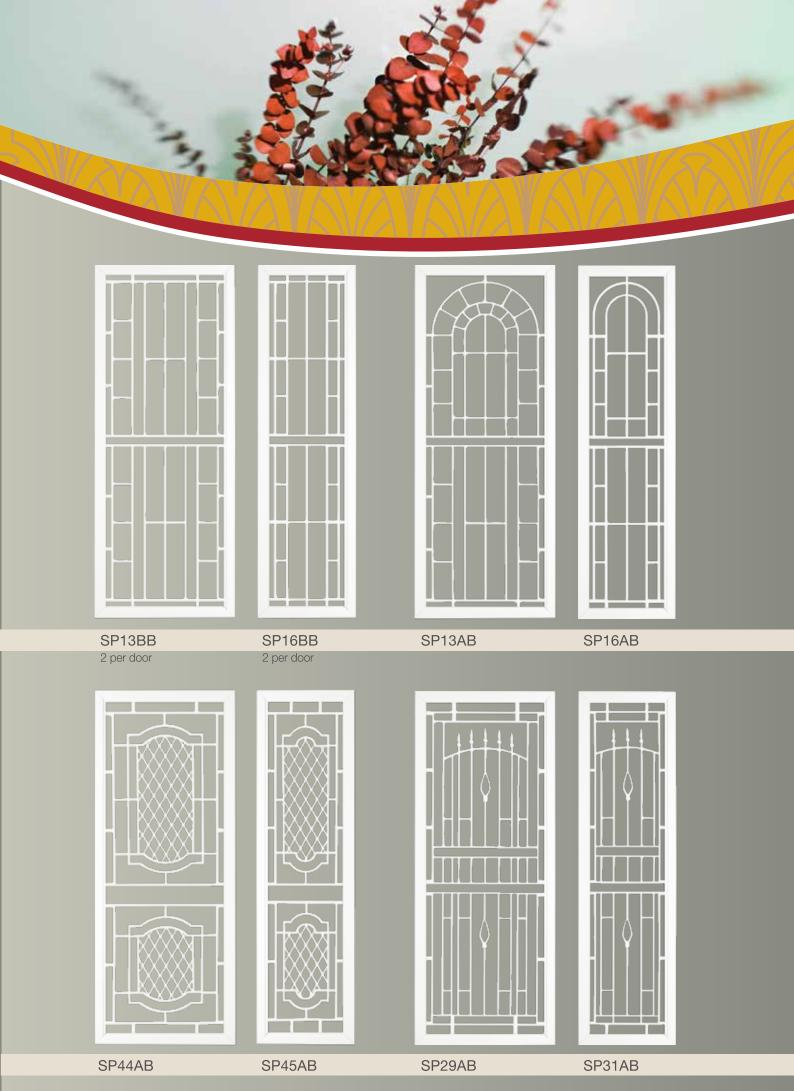


SP50AB

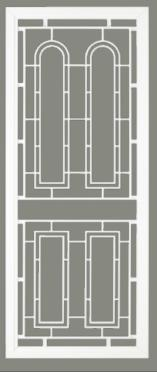
SP37AB


SP52

SP53



# ELEGANT HINGED DOORS








SP51AB

SP56

SP55

SP57AB









SP6

2 per door

SP10

SP22



**Standard sizes:** 2.0mm thio 750 × 2400mm 900 × 2400mm 1200 × 2400mm

# FIXING DETAIL

Standard sizes: 2.0mm thick 750 x 2400mm 900 x 2400mm 1200 x 2400mm

Powder coated black

Passed Impact Test AS5041-2003 Passed Lock and Hinge Test AS5041-2003 Passed Australian Sheer Test AS5041

## 750 x 2000mm 900 x 2000mm 1200 x 2000mm



# ADD A TOUCH OF CLASS TO YOUR ENTRANCE... SAFETY AND SECURITY DOORS

The strength and security of 2mm Punched Aluminium mesh in combination with aluminuium decorative panel attached, gives you safety and a very attactive appearance for your main entry.

Our decorative cast panels are available in our full range of colours to choose from.

Aluminium punched mesh is also available in 2 colours: BLACK OR GULL GREY.

The cast panels are chemically attached to the aluminium mesh then riveted on the back with stainless steel rivets.









# **BLACK MESH SP72**

Passed Impact Test AS5041-2003 Passed Lock and Hinge Test AS5041-2003 Passed Australian Sheer Test AS5041 Powder coated black or Gull Grey

Standard sizes 750 x 2000mm

Larger sizes available on application

# BLACK MESH SP74

Passed Impact Test AS5041-2003 Passed Lock and Hinge Test AS5041-2003 Passed Australian Sheer Test AS5041 Powder coated black or Gull Grey

**Standard sizes:** 2.0mm thick 750 x 2000mm 900 x 2000mm

Larger sizes available on application











# **GULL GREY MESH SP74**

Passed Impact Test AS5041-2003 Passed Lock and Hinge Test AS5041-2003 Passed Australian Sheer Test AS5041 Powder coated black or Gull Grey

**Standard sizes:** 750 x 2000mm 900 x 2000mm 1200 x 2000mm

Larger sizes available on application.

# **GULL GREY MESH SP72**

Passed Impact Test AS5041-2003 Passed Lock and Hinge Test AS5041-2003 Passed Australian Sheer Test AS5041 Powder coated black or Gull Grey

**Standard sizes:** 750 x 2000mm 900 x 2000mm 1200 x 2000mm

Larger sizes available on application.

# HINGED BARRIER DOOR LOCK

The CC2075 hinged barrier door lock is made from a zinc die cast body with stainless steel strikes providing the highest level of protection for hinged screen doors.

# **FEATURES**

Contemporary styled furniture

Non handed furniture - suits left handed and right handed doors

3 point kits for additional security available

Fits industry standard cut outs

Zinc diecast lock mechanism and furniture

Mortice lock inside snib

Accepts Euro profile lazy cam cylinder

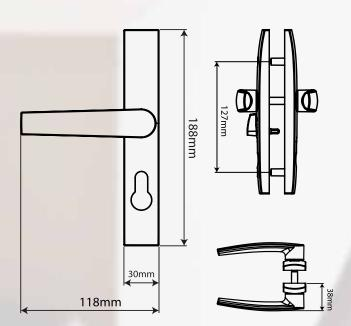
Suit standard 20mm door thickness

Tested & exceeds Australian & New Zealand AS4145 standard

# How to order CC2075 Barrier Hinged Door Furniture


CC2075 / SB

Furniture Finish






# COLONIAL CASTINGS SLIDING DOORS




SP48S\* 2 per door



SP14S\*/SP15B\*



SP15BB\* 2 per door



SP15AB\*

# colonial castings

Established in 1947 Colonial Castings is an Australian owned company that has been making quality safety screen panels to suit safety doors for over 20 years. Rust will never be a problem, all door inserts are gravity die cast in 100% recyclable aluminium, which is also known for its durability and strength. The frames are constructed from extruded aluminium.

To capture that added touch of personal style and individuality, we offer you a wide choice of colours in a hardy powdercoated finish. Naturally the powdercoating is covered by a 24 month guarantee. To extend the life of the surface we recommend doors should be washed down regularly especially in salt water environments. Colour options are indicative only.

### PHOTOS FOR ILLUSTRATION PURPOSES ONLY.

## FINISH COLOUR OPTIONS

Primrose

White

Black (Night Sky)

**APO Grey** 

Bronze

Brown

Mist Green (Pale Eucalypt)

Heritage Green

Hawthorn Green

Mountain Blue (Deep Ocean)

Claret

Magnolia

Stone Beige

Pottery

Birch White

Paper Bark (Marino)

Notre Dame

Slate Grey (Woodland Grey)

## **COLOURS ON REQUEST**

Charcoal

Anotec Dark Grey

Silver

Dune

Surf Mist

Whittlesea Security Doors & Screens 03-97173302

## **COLONIAL CASTINGS PTY LTD**

95-97 Market Street Smithfield 2164 T: 02 9604 8222 F: 02 9604 3064 www.colonialcastings.com.au ISSUE NO. 104